An industrial and airy design



normann

COPENHAGEN

Industrial notes

There is something virtually graphic about the way the slender steel frame grows out below the seat and back of the Studio chair, framing the molded shell in an airy design. The flowing lines stand out in an eye-catching silhouette, like a line drawing or pictogram, just as the empty spaces between the frame and the back act to define the shape. The simple construction in veneer and steel tubing leads the mind to older French factory chairs, giving Studio its industrial notes. A design that attracts attention, but glows with pure simplicity.



Studio chair in white, Studio armchair in oak, Studio barstool 75 cm in brown and Studio barstool 65 cm in black

Collection Overview

Studio Chair

Studio Chair Front Upholstery

Studio Chair Full Upholstery







Studio Armchair

Studio Armchair Front Upholstery

Studio Armchair Full Upholstery







Studio Barstool 65 cm

Studio Armchair Front Upholstery

Studio Barstool 65 cm Full Upholstery







Studio Barstool 75 cm

Studio Barstool 75 cm Front Upholstery

Studio Barstool 75 cm Full Upholstery









Product Facts

Description

Studio is a multi-purpose, stackable chair series with references to French industrial design. The combination of veneer and black steel conveys a graphic freshness and a contemporary, modern look.

Designer / Year Of Design

Simon Legald / 2018

Material

Shell: Lacquered oak veneer / Painted and lacquered ash veneer Upholstery: PU foam with front or full upholstery Legs: Powder coated steel

Construction

Studio is made from molded veneer. Comes in oak with a clear lacquer or in a painted ash veneer version. Legs are made of powder coated steel tubes.

Stackability

Studio Chair is stackable up to 14 pcs. We do not recommend stacking the front upholstery or full upholstery versions, as the weight of the chairs could leave marks on the upholstery. Compatible with our <u>Chair Rack</u>. Stackable up to 15 chairs on the single version, up to 30 on double version.

Maintenance

Shell: Clean with damp cloth.

Textile: Clean with textile or upholstery cleaner.

Leather: Clean with damp cloth. Use warm water with soap flakes.

Frequent vacuuming with a soft fitting is recommended for both textile and leather to preserve color and appearance. Please be aware that sharp objects can leave marks.

We recommend to check and tighten screws every 3-6 months. Please make sure your choice of glides is suitable to the type of flooring. We recommend to check the glides every 3-6 months. If worn down, please replace.

Accessories

Comes with PE glides. Felt glides can be purchased separately. See <u>Glides Overview</u>.


Can be connected with <u>Chair Link</u>.
Compatible with our <u>Chair Suspension</u>.

Test

Studio Chair EN 1022:2005 and EN 16139:2013 Level 2 Studio Chair ANSI/BIFMA X5.4-2012 Studio Barstool ANSI/BIFMA X5.1-2017

Material Options

Shell



Frame



Black

Upholstery



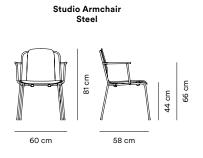
The listed upholstery options come in a wide range of colors. See our Material Guide for color references.

Measurements

Studio Chair Steel

58 cm

58 cm










Left: Studio armchair with full upholstery in Sørensen Ultra Leather

Below: Studio armchair in oak with front upholstery in Sørensen Ultra Leather, shown with Slice table Ø200 cm and Amp chandelier



Studio armchair in oak with front upholstery in Sørensen Ultra Leather, shown with Form café table and Amp lamp





Studio armchair in brown with front upholstery in Sørensnen Ultra Leather, shown with Union table, Jalousi cabinet and Eddy table lamp





Left: Studio armchair in oak with front upholstery in Sørensen Ultra Leather, Studio barstool 65 cm with full upholstery in Camira Main Line Flax

Below:

Below: Studio armchair with full upholstery in Camira Synergy, shown with Union table and Flow table lamp

Contact

Normann Copenhagen

Østerbrogade 70, 2100 Copenhagen, Denmark normann@normann-copenhagen.com +45 35 55 44 59

